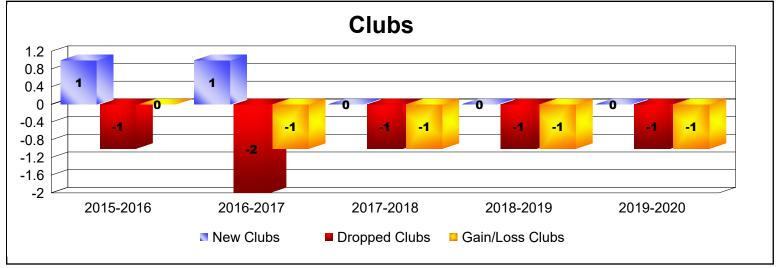
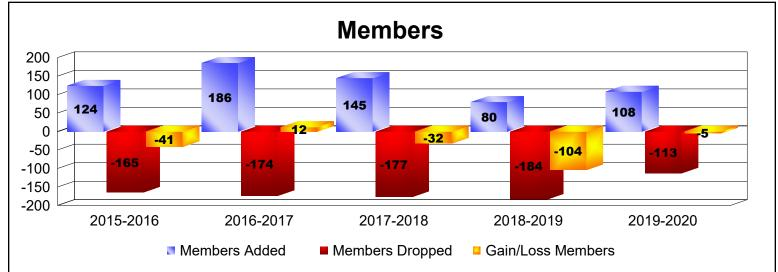
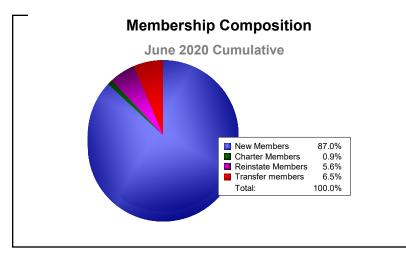
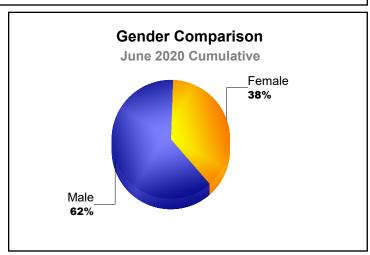
District 5 NW As of June 2020 Cumulative

Year	New Clubs	Dropped Clubs	Gain/ Loss Clubs	New Members	Charter Members	Reinstate Members	Transfer Members	Total Member Added	Total Members Dropped	Gain/ Loss Members
2015-2016	1	-1	0	91	29	3	1	124	-165	-41
2016-2017	1	-2	-1	145	28	7	6	186	-174	12
2017-2018	0	-1	-1	119	0	9	17	145	-177	-32
2018-2019	0	-1	-1	69	0	4	7	80	-184	-104
2019-2020	0	-1	-1	94	1	6	7	108	-113	-5
Average	0	-1	-1	104	12	6	8	129	-163	-34









MBR0065 Page 1 of 1 7/7/2020 3:39:11AM